

Winter Pattern Set for Mittens, Scarf & Hat

by Katrin and Yari Shamakov



Origami Holiday Series

www.oriland.com - Winter Pattern Set for Mittens, Scarf & Hat - page 1

Gontents

Introduction and Copyright Notice	2
Small Red Kit: Mittens	3
Small Red Kit: Hat	3
Small Red Kit: Scarf	4
Medium Red Kit: Mittens	5
Medium Red Kit: Hat	6

Small Blue Kit: Mittens	7
Small Blue Kit: Hat	7
Small Blue Kit: Scarf	8
Medium Blue Kit: Mittens	9
Medium Blue Kit: Hat	10
Small Mittens: Red & Blue	11

Introduction

This book offers original printable paper patterns, especially designed by Canadian artists Katrin and Yuri Shumakov for their origami models of Mittens, Hat and Scarf. It is a free addition to the "Christmas Treats for Christmas Trees" book, where the diagrams on how to fold the paper Mittens, Hat and Scarf are published.

These patterns are presented in two colours - red and blue, and have a maple leaf or a snowflake to appear on the front side of Mittens, Hat and Scarf.

Print out these festive winter patterns, cut out squares and rectangles, and fold an attractive winter kit of Mittens, Hat and Scarf. The detailed step-by-step colorful diagrams of these models are presented in the eBook "Christmas Trees for Christmas Trees", on pages 17-22.

Make very special paper Mittens, Hat and Scarf! Have fun and happy folding!



Please remember that by buying items in Oriland Store you're directly supporting future Oriland's projects, as well as Oriland's development itself. Thank you!

Gopyright Notice

Winter Pattern Set for Mittens, Scarf & Hat. Copyright©2010 by Katrin and Yuri Shumakov. All rights reserved. No part of this book may be used or reproduced in any manner whatsoever without written permission except in the case of brief quotations embodied in critical articles and reviews. For information, address info@oriland.com

This book is available exclusively in electronic format as a portable document format (PDF) file. The product can be purchased exclusively through www.oriland.com. Any other ways of obtaining this book are considered illegal.


Publisher: Oriland.com Product Format: e-Book Publication Date: 2010/02/12 ISBN: 978-1-926834-02-3 Pages: 11 Contents: 10 paper patterns Price: FREE NOTE: The materials from this book may be printed out only for personal use, and may not be redistributed or republished in any way without the express written consent of the creator. For information, address info@oriland.com

Small Red Kit: Mittens, Hat & Scarf

Print this page on a white sheet of Letter of A4 format. Cut out the squares and the rectangle.

Mitters

Small Red Kit: From the squares fold mittens, according the diagrams, presented in the eBook "Christmas Trees for Christmas Trees", on pages 17-19. The height of the finished mitten will be 1/2 of the side of the original square. In this case it will be about $1 \frac{1}{2}$ inches (4 cm).





Small Red Kit: From this rectangle fold the hat, according the diagrams, presented in the eBook "Christmas Trees for Christmas Trees", on pages 20-22. The width of the finished hat will be 1/3 of the long side of the original rectangle. In this case it will be about 2 1/4 inches (5.8 cm).



Small Red Kit: Scarf →

Print this page on a white sheet of Letter of A4 format. Cut out the rectangle.


Fold the scarf, according the diagrams, presented in the eBook "Christmas Trees for Christmas Trees", on pages 19-20. The width of the finished scarf will be 1/3 of the short side of the original rectangle. In this case it will be about 1 1/4 inches (3 cm).



Mediam Red Kit: Mitters

Print this page on a white sheet of Letter of A4 format. Cut out the squares.

Fold mittens, according the diagrams, presented in the eBook "Christmas Trees for Christmas Trees", on pages 17-19. The height of the finished mitten will be 1/2 of the side of the original square. In this case it will be about 2 3/4 inches (6.5 cm).




Winter Pattern for Mittens © 2010 Katrin and Yuri Shumakov

Mediam Red Kit: Hat


Print this page on a white sheet of Letter of A4 format. Cut out the rectangle.

Fold the hat, according the diagrams, presented in the eBook "Christmas Trees for Christmas Trees", on pages 20-22. The width of the finished hat will be 1/3 of the long side of the original rectangle. In this case it will be about $3\frac{1}{2}$ inches (8.5 cm).



Small Blue Kit: Mittens, Hat & Scarf

Print this page on a white sheet of Letter of A4 format. Cut out the squares and the rectangle.



Small Blue Kit: From this rectangle fold the hat, according the diagrams, presented in the eBook "Christmas Trees for Christmas Trees", on pages 20-22. The width of the finished hat will be 1/3 of the long side of the original rectangle. In this case it will be about 2 1/4 inches (5.8 cm).



Small Blze Kit: Scarf →

Print this page on a white sheet of Letter of A4 format. Cut out the rectangle.

Fold the scarf, according the diagrams, presented in the eBook "Christmas Trees for Christmas Trees", on pages 19-20. The width of the finished scarf will be 1/3 of the short side of the original rectangle. In this case it will be about 1 1/4 inches (3 cm).





Mediam Blae Kit: Mitters

Print this page on a white sheet of Letter of A4 format. Cut out the squares.

Fold mittens, according the diagrams, presented in the eBook "Christmas Trees for Christmas Trees", on pages 17-19. The height of the finished mitten will be 1/2 of the side of the original square. In this case it will be about 2 3/4 inches (6.5 cm).






Mediam Blae Kit: Hat

Print this page on a white sheet of Letter of A4 format. Cut out the rectangle.

Fold the hat, according the diagrams, presented in the eBook "Christmas Trees for Christmas Trees", on pages 20-22. The width of the finished hat will be 1/3 of the long side of the original rectangle. In this case it will be about $3\frac{1}{2}$ inches (8.5 cm).



Small Mittens: Red & Blze



ORILAND What Origani Gan Be!

Winter Pattern Set for Mittens, Scarf & Hat. Copyright©2010 by Katrin and Yuri Shumakov. All rights reserved. No part of this book may be used or reproduced in any manner whatsoever without written permission except in the case of brief quotations embodied in critical articles and reviews. For information, address info@oriland.com

This book is available exclusively in electronic format as a portable document format (PDF) file. The product can be purchased exclusively through www.oriland.com.

Any other ways of obtaining this book are considered illegal.

NOTE: The materials from this book may be printed out only for personal use, and may not be redistributed or republished in any way without the express written consent of the creator. For information, address info@oriland.com

Winter Patterns for Mittens © 2010 Katrin and Yuri Shumakov

www.oriland.com - Winter Pattern Set for Mittens, Scarf & Hat - page 11